

# **Technical Data**

June 2018

Engine	Alternator	Generator Model				
Germany MTU 10V1600G10F	Leroy-Somer LSA 47.2 S5	FB450-M / Open	TMT450C / Silent			

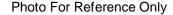
50Hz/1500R.P.M	3-Phase	Power Factor	Emissions		
	J-Filase	Factor Cos Φ = 0.8	Stage <b>ⅢA</b>		

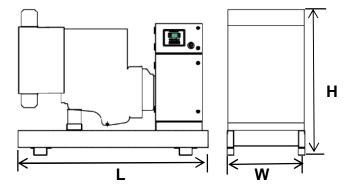
RATINGS	Prime	Power	Standby	Power	Rated Current	Fuel Consumption @100% Load		
	(PF	RP)	(ESI	2)	Amps			
Voltage (V)	kWe	kVA	kWe	kVA	(A)	L/h		
380/220	360	450	400	500	683.7	90.0		
400/230	360	450	400	500	649.5	90.0		
415/240	360	450	400	500	626.1	90.0		



Key Features:

- High efficient water cooled diesel engine.
- Single bearing with brushless alternators (Class H, with AVR).
- Radiator with pressure cap and drain point.
- Fully guarded engine-driven fan.
- Fully welded steel skid base with lifting holes and fork lift legs.
- Integral fuel tank with filler cap and gauge (≤650kVA).
- Heavy duty rubber anti-vibration mountings.
- 12V or 24V maintenance free starter battery and connecting cables.
- Separate engine-driven battery charging alternator.
- Spin on oil and fuel filters and dry type air filter element.
- Industrial silencer (15dBA reduction) supplied loose.
- Auto start control system with LCD show.
- Battery charger provided.
- Main line 3P circuit breaker.
- Rigorous factory test wiring with IEC standard.
- Operation & Maintenance manual & Wiring diagrams.
- Wide range of optional extra features available.





Overall Dimensions & Weights - Open Set									
Length (L)-mm:	3230								
Width (W)-mm:	1660								
Height (H)-mm:	2050								
Dry Weight-kg:	3850								

Ratings: All three phase generator sets are rated at 0.8 power factor. All single-phase generator sets are rated at 0.8 or 1.0 power factor. Prime Power: Available continuously at variable load in lieu of commercially purchased power for an unlimited number of hours per year accordance with ISO8528-1, and an overload of 10% permitted for one hour in every twelve hours of operation in accordance with ISO 3046-1. Standby Power: Emergency Standby Power in variable load applications in accordance with ISO8528-1 in the event of a utility power failure. 

TIDE Power reserves the right to change the design or specifications without notice and without any obligation or liability.

Engine	Germany MTU 10V1600G10F
--------	-------------------------

		Units	СР	FSP			
	Frequency	Hz	50				
	Engine Speed	r/min	1500				
	Cylinders / Type		10 cyl / 90° V angl	e / 4-stroke			
	Aspiration		Exhaust turbo charger and wa	ater Charge air Cooling			
	Governor Type		ECM				
General Performance	Bore / Stroke	mm	122/150	)			
Periormance	Displacement	Litres	17.5				
	Compression Ratio		17.5:1				
	Engine Power	kWm	407	448			
	Mean Piston Speed	m/s	7.5				
	Brake Mean Effective Pressure without Fan	bar	18.6	20.5			
	Fuel Consumption at 110% Prime Power	Litres/hour	99.0				
	Fuel Consumption at 100% Prime Power	Litres/hour	90.0				
F 10 1	Fuel Consumption at 75% Prime Power	Litres/hour	72.8				
Fuel System	Fuel Consumption at 50% Prime Power	Litres/hour	52.1				
	Fuel Consumption at 25% Prime Power	Litres/hour	30.0				
	Standard Fuel Tank Capacity	Hours / Litres	8 / 720				
	Intake Air Depression (New Filter)	mbar	25				
Air System	Intake Air Depression, Max.	mbar	50				
	Combustion Air Volume Flow	m³/s	0.4	0.45			
	Exhaust Gas Flow	m³/s	1.14	1.25			
Exhaust	Exhaust Gas Temperature	°C	549	520			
System	Exhaust Back Pressure	mbar	85				
	Exhaust Back Pressure, Max.	mbar	150				
	Engine Oil Capacity, Initial Filling	Litres	60.5				
Oil System	Maximum Oil Pan Capacity	Litres	53				
Oli System	Minimum Oil Pan Capacity	Litres	46				
	Lube Oil Operating Temp.Before Engine, from $\sim$ To	°C	87~100				
	Engine Coolant Capacity (Engine only)	Litres	60				
Cooling	On-engine Fuel Capacity	Litres	3				
System	Coolant temperature after engine, alarm $\sim$ shutdown	°C	105~109				
	Coolant Temperature	°C	95				
Floatria	Electrical System Voltage	V	24				
Electric System	Battery		Maintenance	e-free			
Gysterri	Connecting Cables		Auailabl	e			
Enormy	Radiation and Convection Heat	kW	21	21			
Energy Balance	Heat Dissipated by Engine Coolant	kW	210	216			
Dalarice	Charge-Air Heat Dissipation	kW	47	60			

Alternator			50Hz/1500R.P.M
		Units	
	Manufacture / Brand		Leroy-Somer
	Model		LSA 47.2 S5
	Coupling / No. of Bearings		Direct / Single Bearing
	Phase / Poles		3-Phase / 4-Pole
	Power Factor		$\cos \Phi = 0.8$
General Data	AVR Regulation		Yes
General Data	Voltage Regulation		± 0,5 %
	Insulation Class		Н
	Drip Proof		IP23
	Excitation		Shunt
ı	Altitude	m	≤1000
	Overspeed	min <sup>-1</sup>	2250

Tide Power Easycon Function Summar				
Controller Model / ComAp	EC 2.0 / Nano Plus	EC 3.0 / AMF20	EC 4.0 / AMF25	EC 5.0 / IG-NT
Controller Photos	Irishanor come	Intellitie" and 22	Intellitie AB 25 Control Contr	inteliden"
Standard Supply	×	×	•	O
Viewable Parameters				
Phase Voltage	×	3	3	3
Current	Instrumentation	•	•	•
Frequency	•	•	•	•
Active Power	×	•	•	•
Reactive Power	×	•	•	•
Apparent Power	×	•	•	•
Power Factor	×	•	•	•
Electric Energy Metering	×	•	•	•
Generator Protection				
Abnormal Voltage	•	•	•	•
Over-current Warning	×	•	•	•
Over current Protection	•	•	•	•
Over Frequency Protection	•	•	•	•
Short Circuit Protection	MCCB / ●	MCCB / ●	MCCB / ●	MCCB / ●
Engine Figure				
Oil Pressure	•	•	•	•
Water Temperature	•	•	•	•
Fuel Meter / Fuel Sensor	●/○	•/0	●/○	●/○
Speed	•	•	•	•
Battery Voltage	•	•	•	•
Elapsed Time	•	•	•	•
Engine Protection				
Low Oil Pressure Warning	×	•	•	•
Low Oil Pressure Protection	•	•	•	•
High Temperature Warning	×	•	•	•
High Temperature Protection	•	•	•	•
Overspeed Warning	×	•	•	•
Overspeed Protection	×	•	•	•
Alternator Charger	•	•	•	•
Functions				
Remote Start	•	•	•	•
AMF (Auto Main Failure)	•	•	•	•
Programmable Intput	•	•	•	•
Programmable Output	•	•	•	•
Expand Module	X	0	0	0
Communication Function	X	0	0	●/ RS232 / 485
Communication Port	USB	0	0	RS232 / 485
CAN	•	×	•	•
Service Indicate	×	×	•	•
Fault History	•	•	•	•
Gen-Gen Synchronising	×	×	×	•
Gen-Mains Synchronising	×	×	×	•

Remark:

Standard Supply

 $\bigcirc \ \, \text{Available as Optional}$ 

× Not Available

# Enclosure / Canopy

"Ensure a quieter life with our sound attenuation system." Features:

# Extremely Rugged & Highly Corrosion Resistant Construction

- Body made from 2.0mm sheet steel components with powder coating
- Built-in fuel tank integrated into the skid-mount base for your option.
- Excellent design and craftmanship
- Compact structure and longer service life
- Residential silcencer to make sure the sound level and installed on top.
- Zinc alloy with black powder coated locks and hinges and proven to withstand corrosive conditions.

# Tide Power

# Easy Commissioning and Maintenance

- Separate & Standing control room at end side, easy reachable electrical power connections to the inside busbar.
- Side doors allowing 180° opening rotation .
- Radiator fill access through cover in canopy roof.
- Lube oil drain and radiator drain.
- Manual lube oil pump for your option.

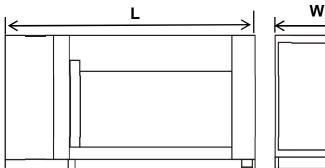
# Security and Safety

- Earth leakage protection.
- 60mm non-inflammable sponge inside.
- Control panel viewing window in a lockable access door.
- Emergency stop button mounted on canopy exterior.
- Fuel fill and battery can only be reached via lockable access doors.
- Exhaust piping enclosed by aluminum silicate cotton for operator safety
- Efficient management of cooling air to avoid high water temperature,

reliable operation under harshest conditions.

# Transportability

- Lifting points on top to move genset easily.
- Fork lift legs provided and easy to loose to fix the genset.



1		

Н

Dimensions	Weight	Noice Level	Base Tank	@100% Load
( L x W x H ) mm	kg	dB(A) at 7m	Hours	Litres
4600x1800x2340	5580	≤80	8	720

Tide Power offers not only a changeover switch but also an integrated mains detection and switch system for your 24 Hour Power Protection. The system enables automatic start-up and operation of the generating set in the event of a mains power failure, overvoltage or loss of a mains automatic re-transfer once it come back.

# System Advantages

- Automatically transfer and re-transfer load from main power to gen-power without operator intervention.operation (Both automatic and manual).
- ATS Controller (AMF function), seamless integration with AMF25
- Available from 32 4000A, better protection for 4 pole switch.
- Available in standard, bypass isolation and service-entrance configurations.
- Configurable in open, closed and programmed transition operating modes.
- Designed to interface seamlessly with TIDE POWER generators and switchgear.
- Drip proof IP42 enclosure.
- · Easy installation: wall-mounted & floor standing
- Comes fully loaded with the technology to do the job.

# 50/60 Hz, 32-4000 Amps

Rated Current	Amps	32	63	80	100	125	160	200	250	300	315	400	630	800	1000	1250	1600	2000	2500	3200	4000A
	Chinese	×	Α	×	Α	×	В	×	С	×	×	С	С	D	D	D	D	Е	E	E	×
Breaker Type	ABB	В	В	×	В	В	В	В	В	×	С	С	D	D	D	D	D	Е	E	×	×
	Socomec	×	В	В	В	В	В	×	В	×	×	С	D	D	D	D	E	E	E	E	E

## Dimensions: mm

A: 400×200×500

Genset:

B: 500×300×650

C: 600×400×1200

D: 800×600×1400

E: 1000×800×1600

# Optionals (All depends)

# Materials & Miscellaneous

- Marine class painting and other special painting
- Standard accoustic enclosure genset
- Extended warranty
- Extended factory test
- Additional sensors
- Off road trailer type
- Standard ATS
- Mounted fire extinguisher
- Additional vibration isolation
- Wooden case packaging
- Tide Power tool kit
- Additional operation manual
- Nylon canvas wrapped packaging
- Iron shelf for double stack shipping
- Water jacket heater
- Additional CE features selection.

# **Custom-Made solutions**

## Genset:

# Materials & Miscellaneous

- On road trailer (EU) type
- Rental type genset
- Mining type genset
- Marine type genset
- High temp. Radiator for silenttype genset
- EPA series gensets



# Optionals (All depends)

# Custom-Made solutions

# Diesel Engine/ Baseframe Mounted Accessories:

# Diesel Engine/ Baseframe Mounted Accessories:

## **Cooling System**

# **Cooling System**

- Engine heat guards

- Anti-erosion radiator for silent type genset
- Low coolant level alarm & shutdown (Depends on engine series)
- Remote radiator with heat exchanger
- High temp. & Anti-erosion radiator upgrade for open type genset
- Remote cooling tower with heat exchanger

- 50% antifreeze @-36°C

## **Filters**

- Extra air filters for time-maintenance Mounted heavy duty air filter

#### **Filters**

## - Double heavy duty air filters

- Extra fuel filters for time-maintenance
- Extra oil filters for time-maintenance

# **Exhaust**

# - Residential silencer for open type genset

- Stainless steel silencer and kits
- Heat protection guard

# **Exhaust**

- Mounted heavy duty air filter

#### Fuel & Oil

# - Separated / External fuel tank

- Water fuel separator
- 3 way fuel valve
- Manual bypass valve
- Lub oil make up tank
- Lub oil drain pump
- Fuel level sensor
- Fuel cooler
- Automatic remote fuel supply with fuel level switch
- & low fuel level alarmshutdown.
- Coolant heater 220/240V
- Lub-oil heater for severe cold weather

# Fuel & Oil

- Bulk base fuel tank
- Bunded base fuel tank

# Starting & Charging

# - Bulk starting battery -17°C below

- Battery removal switch
- Battery heater

# Starting & Charging

- None

# Control System & Power Termination:

# - Different functional modules with

- Tide Easycon refer to other table

**Control System & Breakers** 

- Mounted audible and visable llighting
- Control panel cover (80kva or below)
- Motorized circuit breaker 3 Poles
- Motorized circuit breaker 4 Poles
- ACB 3 Poles
- MCCB 4 poles
- Different breaker brands, like ABB etc
- Leakage protection switch

# Control System & Power Termination:

# **Control System & Breakers**

Various standard sockets mounted outside the enclosure

# Optionals (All depends)

# **Custom-Made solutions**

Brushless Alternator:

#### Brushless Alternator:

# - 12 Lead stator (change voltage depends)

- Interchangeable S.A.E flanges and drive discs
- Convenient filters on air inlets and outlets
- Coastal type [ ] Alternator painting color P.M.G or auxiliary
- AREP for Leroy-Somer only
- Shunt trip
- Exterior potentiometer
- Auxiliary contacts and double bearing
- Anti-condensation heater
- Stator thermal protection
- Quadrature droop kits

# Enclosure & Canopy:

# Enclosure & Canopy:

# Weather protective & Sound proof

- R series
- ISO 20ft containerized
- ISO 40ft containerized
- Stainless steel locks and hinges

Weather protective & Sound proof

- Super silent enclosure
- Weather proof enclosure
- Flat sponge sound absorber enclosure
- Porous sheet with rockwool sound absorber enclosure

Please refer to Tide Power sales department for full details of the above options.

### Warranty

Tide Power distributor, dealer, or authorized representative performs startup within 6 months of the date of shipment from the factory, warranty coverage will begin on the startup date (Register the startup date to Tide with in 6 month is essential and can be enforced). This warranty does not apply to malfunctions caused by damages, unreasonable use, misuse, repair or service by unauthorized persons, or normal wear and tear.

# **Warranty Coverage**

Generators used to commercial utility source: One (1) year or 1000 hours (whichever occurs first) from date of shipment from the factory or registered startup date.

Temperature rise class F Marine type alternator IP upgrade HV